# Effective Teaching Skills

Lesson (Classroom Teaching)

**Before+ After Lesson** 

#### Lesson (Classroom Teaching)





Citizen C: Subsidize poor people to buy healthy food
to achieve a healthy life-style (Monetary 1)

The most Effective? Policy => A Comparison with the others

O You choose your most effective method.

O Explain why it is better than the others

O There must be some parameters for comparison

X to a small or largen extent

The suggestion from citizen A is the most effective

when compared to citizen B and C regarding
the follow factors of considerations

Coverage	Compution Ed in tilk  AXX All teens	* Not adult; tebellious ** Most teen;	11101 *
cost-effective	***	***	& poor people
Self Initiative	* ** value	* fored to	* money

To begin with, in terms of solving the root problem, education is the most effective. It is because through introducing healthy lifestyle elements into formal curriculum, students can be educated the proper means to develop and approach healthy lifestyle, such as washing the hands. But for the legislation, they only know what problems they have got in the body, but they do not know the proper way to tacks. For providing economic incentive, it only improves the eating habit, but ignoring other elements of healthy lifestyle, such as enough rest. Therefore, education is the most effective.

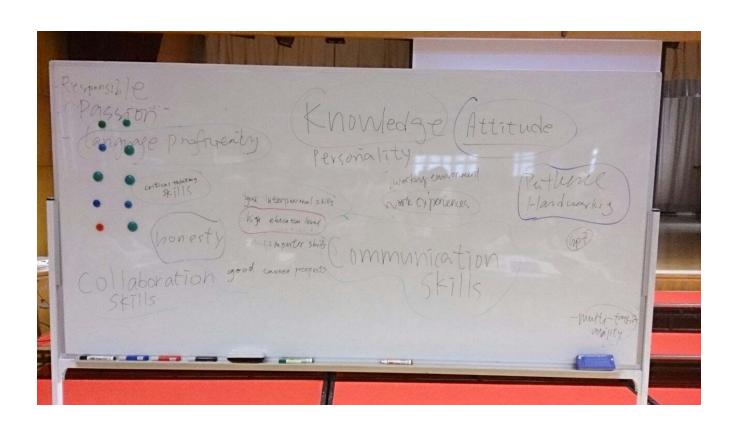
To promote healthy life-style the HK Government Should Notwe

Citizen File encourage schools in Hong Kong to include healthy life-style elements in formal curriculum (Education Citizen B: enact law to force adolescents to carry out annual body check (Legislation)

Citizen C: subsidize poor people to buy healthy food to achieve a healthy life-style (Monetary 1)

The most Effective? Policy > A Comparison with the others.

(1) You choose your most effective method.



3.Tal<u>k</u>

• Explanation / Questions (Wait time / Graded)

- Time-management 4. Clock (discussion/activity/conclusion)
  - Students' time






5.Check

Students' understanding/
 On task/ Full attention

6. Mark

Assessment (HW/ Quiz/Test)
 For learning

#### SMILE



Teaching is SUN



### SMILE Strategies


- Praises (give short response to students after answering or giving suggestions)

Authentic Materials
 (choose everyday life/ real situations)

#### SMILE Strategies

- Classroom discipline
   (Teach when everybody is quiet)
- PowerPoints(PPTs have points -> for students, NOT for teachers)
- Use of IT(Use it because it is useful)

### **SMILE**<a href="Monitoring">Monitoring</a>

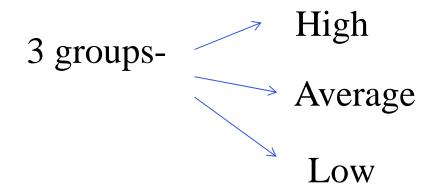


Plan, observe and keep track of learning points over a period of time

#### **SMILE**Monitoring

- Repeat Re-teach Re-assess
- Learner Diversity

Teach what each student DOESN'T know



#### **SMILE**Interaction

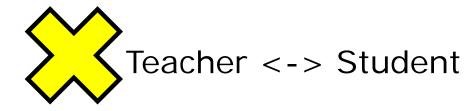
Teachers <-> Students

Student <-> Students

Student <-> Student

Think Pair Share

Group discussion



#### SMILE Logistic

- Recapitulation
- Learning Objectives
- Summing up after each item
- Summary/Conclusion
- Checking of Learned knowledge in the lesson

SMILE

**E**ngagement



## Always get and keep students' attention in a lesson

#### SMILE

#### **E**ngagement

- Involve students' in activities
- e.g. reading aloud, silent reading, revision for quiz...etc.) while preparing for lesson/activity (e.g. setting screen and projector, searching teaching materials ...etc.)
- Re-direct individual student's questions to the class